
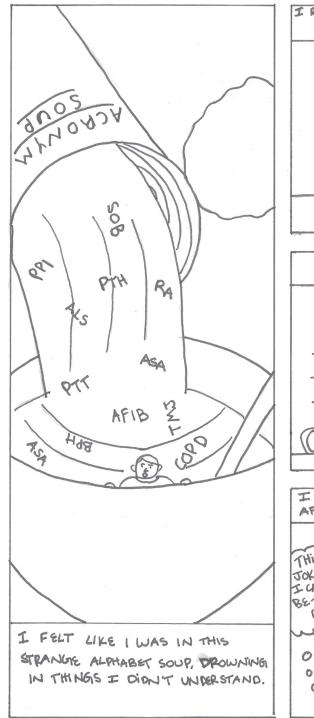

## running in place Written and illustrated by Bronson Kunzler











Graphic Storytelling & Medical Narratives 2022

AFTER REVIEWING THE CHART & SEEING MAYBE I HAVE MADE THE PATIENT / LALLED THE FELLOW. SOME PROGRESSII HELLO! HEY! CAN I STAFF THIS 0 PATIENT WITH YOU? SUREI  $\bigcirc$ 0 HE'S A BIT COMPLICATED SO I'M SORY IF IT'S A BITJUMBLED ... 64 YR OLD MALE WITH HX OF SLL WITH METS TO THE MEDIA STANDA BRAIN, DM2, NASH CIRPHOSIS, 3 DYS PHAGIA. HE'S TRACHED, PELTO .... - ON PPI - PIWRIS .... HE HAD A CTA THAT SHOWED ... MEL HAD .... PEEP IS AT ... - MW SAID ... IN SUMMARY, FROM A GI STANDPOINT I THINK ..... THOUGHTS? WHAT ARE YOUR OFTEN TIMES MED SCHOOL FEELS LIKE YOU ARE RUNNING IN PLACE, MAKING NO PROGRESS, FIRST OFF. GREAT PRESENTATION STUDYWG ALL THETIME, 3 I AGREE WITH YOUR ASSESSMENT LEARNING NOTHING. STAY GREAT WOBLI. WE LAN STAFF THE LOURSE, AT THE END, ALL THEM THIS AFTERNOON WITH THE LATE NIGHTS TURN INTO DR. SLOPE A MOMENT OF LLARITY THAT YOU ARE MAKING PROGRESS. AWESOME! THANKSI -BRONSON KUNZLER, MS4